Propagation of uncertainties in atomic data through collisionalradiative models

#### S.D. Loch, C.P. Ballance Auburn University, Auburn, AL

#### *M.C. Witthoeft Goddard Space Flight Center, MD*

4<sup>th</sup> October 2010

# Motivation

- With error bars on atomic data:
  - One could evaluate uncertainties in derived coefficients such as *line intensities, line ratios, or effective ionization/recombination rate coefficients, and the associated diagnostics.*
  - One could determine whether discrepancies between theory and plasma measurements are due to inaccurate atomic data, missing physics in the models, or if there is in fact agreement within the uncertainties in the measurements and theory.

# Aim of this project

- To develop the codes/framework to take uncertainties on fundamental atomic data through to derived coefficients such as
  - Excited populations.
  - Line intensities/Line ratios.
  - Generalized collisional-radiative coefficients.
- To explore the main issues associated with propagating atomic data through collisionalradiative codes.

#### Code development Low n-shell Atomic data [adf04 file Excited + adf04 error file] populations •Te •Ne •Number of **MONTE-CARLO** iterations **COLLISIONAL-**Photon Emissivity Coefficients RADIATIVE CODE High n atomic data adf18 file GCR + adf18 error file coefficients

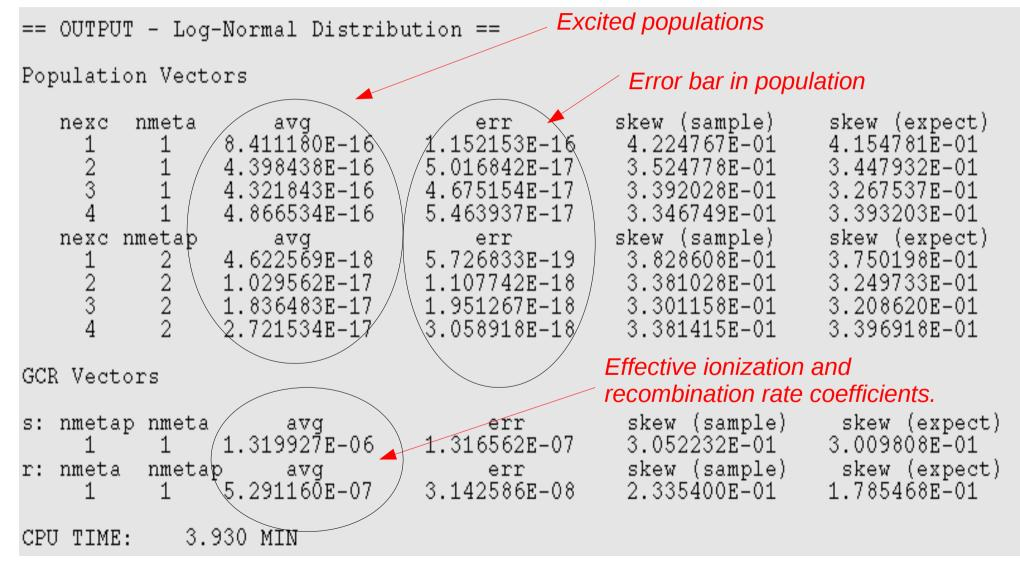
ADAS workshop, Armagh 2010

# First test case: Lithium

- We chose Li as our test case because
  - We have high quality atomic data in ADAS already.
  - We can look at the metastable resolved case for Li<sup>+</sup>.
- We considered each ion of Li in the Coronal, Collisionalradiative and LTE regimes, at their temperatures of peak abundance.
- We had the following questions.
  - Do Gaussian distributions in the input data give Gaussian distributions in the derived coefficients?
  - How do the uncertainties in the fundamental data carry through to uncertainties in the derived coefficients?
  - What is the role of correlation in the atomic data?

ADAS workshop, Armagh 2010

### Sample results Li<sup>2+</sup>, Ne=1x10<sup>6</sup> cm<sup>-3</sup>, Te=20eV 10% error-bars on all atomic data



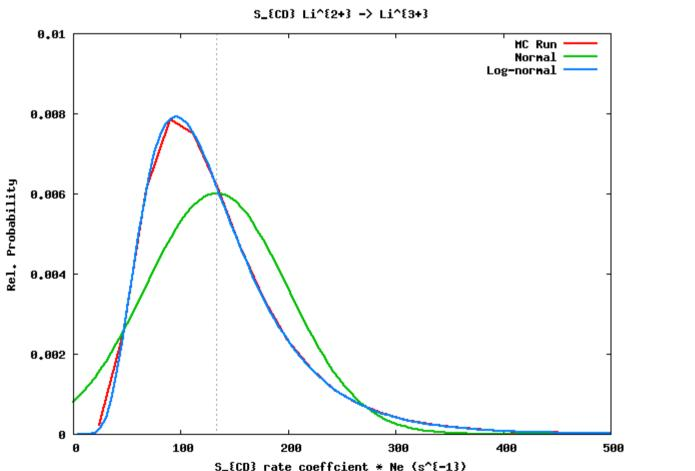
# Distribution functions of derived coefficients.

- For most cases Gaussian distribution of uncertainties in the input atomic data leads to Gaussian distribution of the derived coefficients.
- However, all of the output coefficients are bounded by zero, leading to *log-normal distributions*.

$$f(x_i) = \frac{1}{\sqrt{2\pi s_i^2 x_i^2}} e^{\frac{(\ln(x_i) - m_i)^2}{2s_i^2}}$$

- When one gets close to the LTE regimes, the low-n populations are also bounded by the thermodynamic limit.
- This means that the results using zero error won't always correspond to the peak of the distribution function.

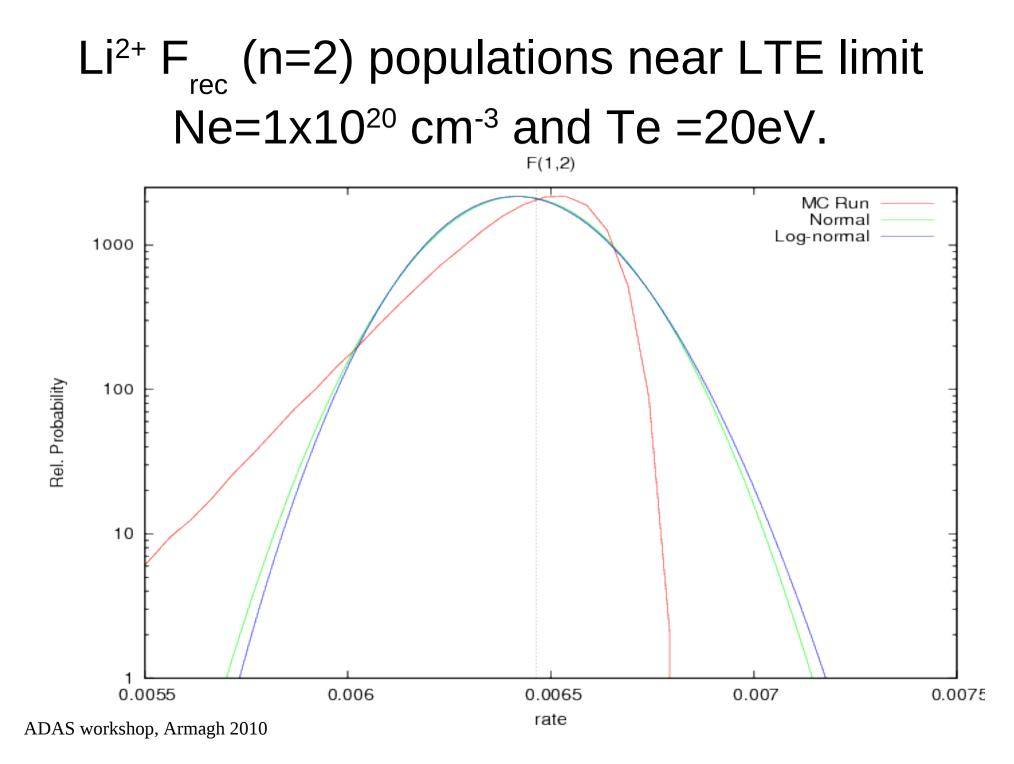
#### Li<sup>2+</sup> Effective ionization rate coefficient. Ne = 1x10<sup>14</sup> cm<sup>-3</sup>, Te = 20eV, 50% errors.



• Log-normal distribution is appropriate for quantities bounded by zero.

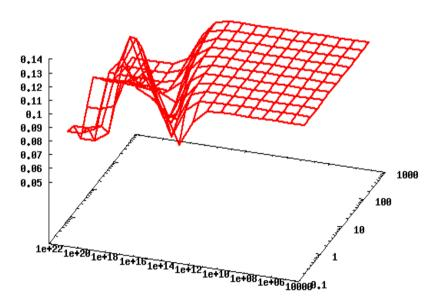
- The results with zero error don't correspond to the peak of the distribution.
- The log-normal distribution is still described by two parameters.

ADAS workshop, Armagh 2010



# Uncertainties in GCR coefficients

$$S_{CD,\sigma\to\upsilon} = (\mathscr{S}_{\upsilon\sigma} - \sum_{j=1}^{O} \mathscr{S}_{\upsilon j} \sum_{i=1}^{O} \mathscr{C}_{ji}^{-1} \mathscr{C}_{i\sigma})$$



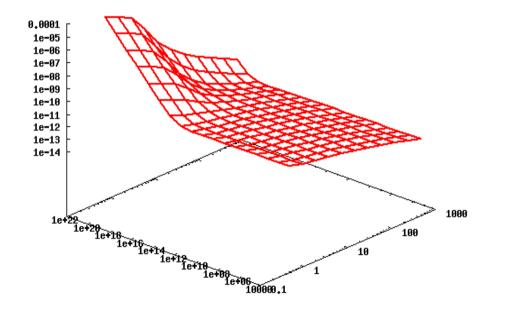
Uncertainty in effective ionization Li^+ -> Li^{2+}

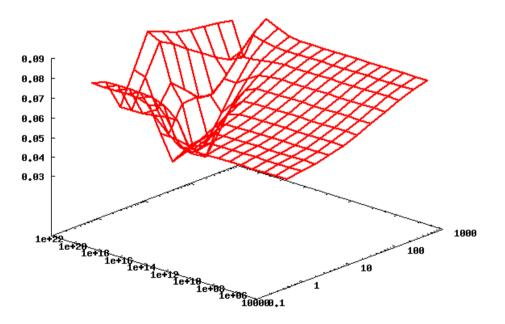
# Uncertainties in GCR coefficients

$$\alpha_{CD,v'\to\rho} = (\mathcal{R}_{\rho v'} + \sum_{j=1}^{O} \mathcal{C}_{\rho j} \sum_{i=1}^{O} \mathcal{C}_{ji}^{-1} \mathcal{R}_{iv'})$$

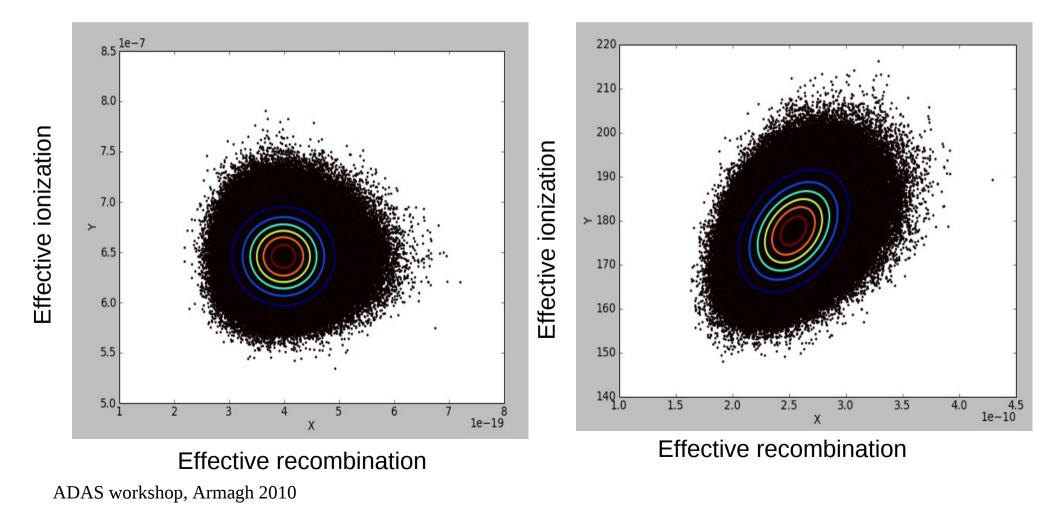
Effective recombination Li^{3+3 -> Li^{2+3 ----

Uncertainty in effective recombination Li^{3+3 -> Li^{2+3 ----





#### Correlation in derived coefficients Li<sup>+</sup> ionization and recombination Te=2eV, Ne=1x10<sup>6</sup> and 1x10<sup>14</sup> cm<sup>-3</sup>



# Further code developments

- We plan to
  - add photon emissivity coefficients to the output data.
  - add the projection matrix (adf18) data to the collisional-radiative matrix.
    - We could include errors in the projection matrix data.
    - A Monte-Carlo set of ADAS 204 runs could produce an error adf18 file.
  - write an equilibrium ionization balance code to use the correlated GCR coefficient data with error bars.
  - Note that any data in the adf04 file could be included in the modeling (i.e. charge exchange data, proton collisions).

#### The next part of the project: Error bars on the fundamental atomic data

- We plan to generate uncertainties on the fundamental atomic data for:
  - <u>Excitation</u> data via a Monte-Carlo set of R-matrix calculations where we vary the input parameters (e.g. Lambda parameters, energy mesh etc).
    - We plan to explore various schemes to evaluate the uncertainties.
    - Very open to any ideas. (e.g. different structure codes?)
    - We will use the ADAS8#3 PERL script.
  - lonization data by
    - Comparing Post/Prior scattering potentials in a DW calculation.
    - Or by a Monte-Carlo set of RMPS calculations (would give correlated errors)
  - **<u>Recombination</u>** data (DR + RR).
    - Vary structure through lambda parameters?

# Experimental benchmarking

- We would also like to do a set of comparisons with experimental measurements.
  - Line ratio diagnostics for astrophysics.
  - Impurity transport studies for fusion.
  - Could also do comparisons with EBIT line ratios/line intensities.
- If you would like to get involved, let myself or Mike Witthoeft know.